

Judith Ryser, CORP 2017 Vienna

judith@urbanthinker.com www.urbanthinker.com

Panta Rhei & Capere Locum

All humans move & stop - nomads & city dwellers



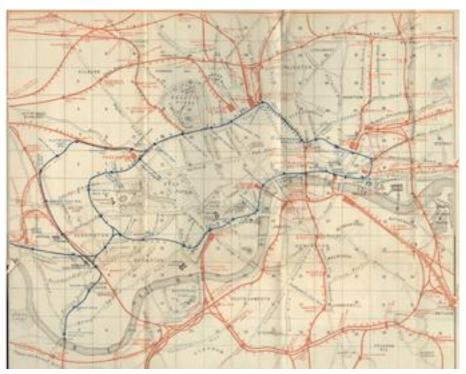






Moving & changing & stopping

Moving between modes and places to arrive & stay put











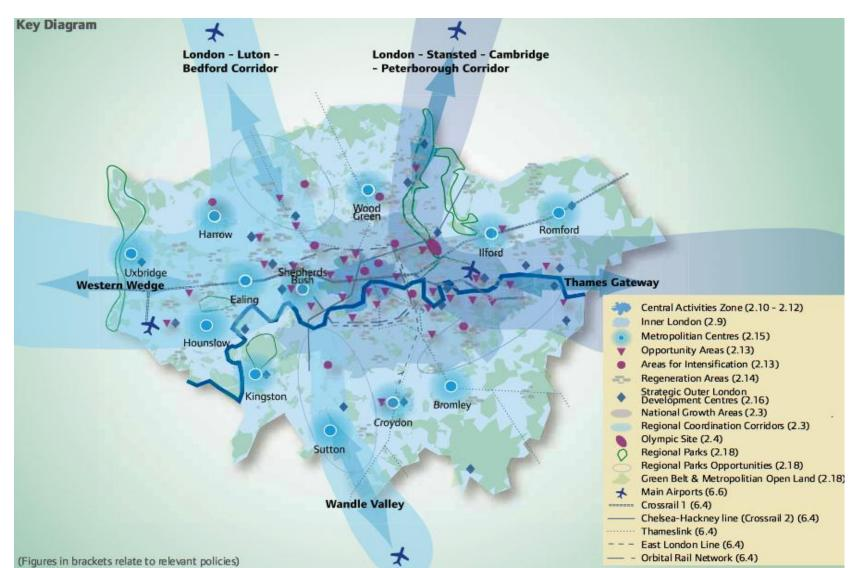
TOD: connecting flows & nodes

Railway stations & dense urban development



London regeneration strategy

Transport interchange & high rise development



Development to finance railways

Old Oak Common interchange project




London: Charing Cross station

Suspended building above Charing Cross station and railway bridge





London: Charing Cross station: access





London Bridge Station

Context: hyper-densification with Shard and London Bridge City



Impact on Public Realm

Environment, accessibility, ownership and control

Example: London Bridge Station



London: Waterloo station

Foreground: part of densification around Waterloo station





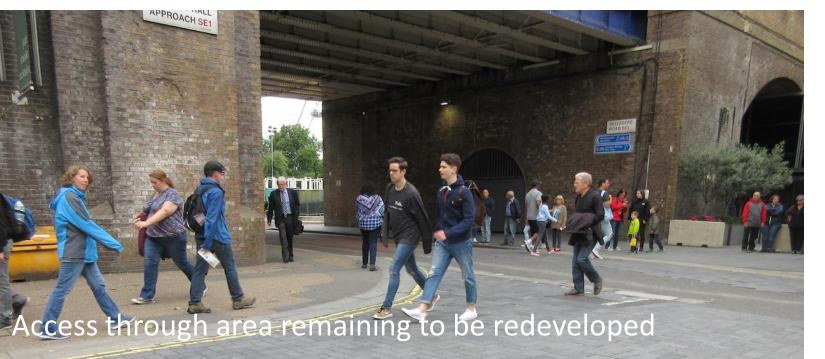
London: Waterloo station access











London: King's Cross station







London: King's Cross station










Masterplan: Railway Land conversions and new build

London: Liverpool Street station

BID and Redevelopment after 20 years



London: Liverpool Street station

BID and Redevelopment after 20 years













London: Victoria station







BID: Total laissez faire



London: Victoria station









London: public transport accessibility

London Plan Monitor 2017

